

Team Member











Anna Teeple
Urban Studies

Paul Zambrano
Civil Practice

Tyler Roy
Transportation

Wimar Widiatmo
Civil Practice
Project Manager

Travis Meyer

Business



Outline

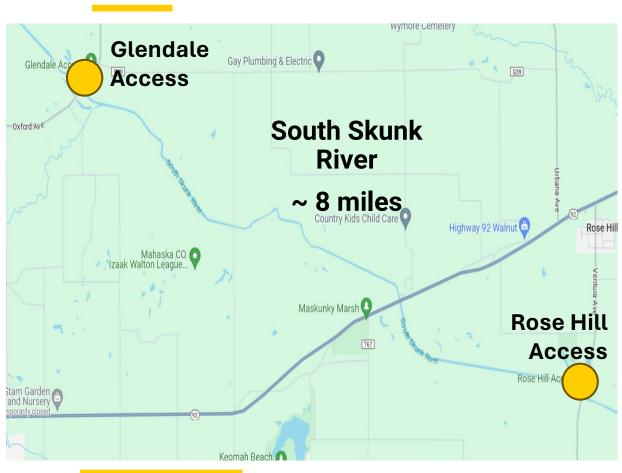


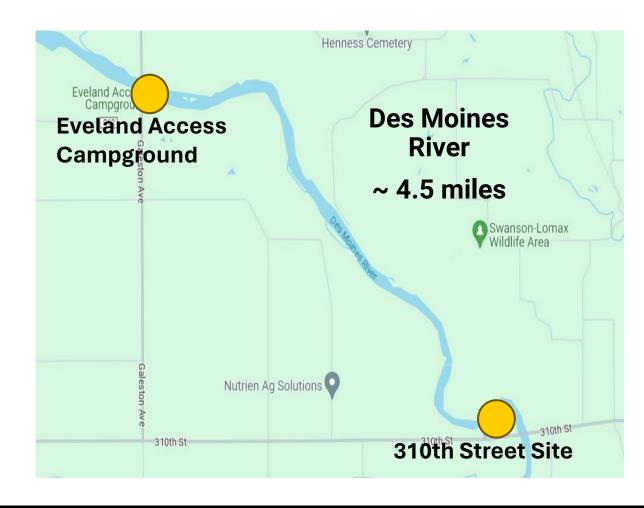






Site Locations







Existing Conditions: Glendale Access











Final Design: Glendale Access





Existing Conditions: Rose Hill Access









Final Design: Rose Hill Access



6" CONCRETE

6" GRAVEL
NATIVE GRASS
SEEDING

MULCH

FIREPIT

RESTROOM

TRASH RECEPTACLE

PARKING BOLLARD



Existing Conditions: Eveland Access









Final Design: Eveland Access



6" CONCRETE

NATIVE GRASS SEEDING

6" GRAVEL

TRASH RECEPTACLE

FIREPIT



Existing Conditions: 310th St









Final Design: 310th Street





Shaded Shelter and Restroom

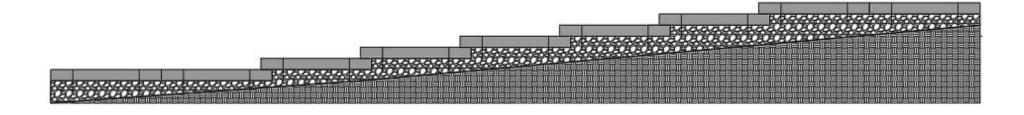




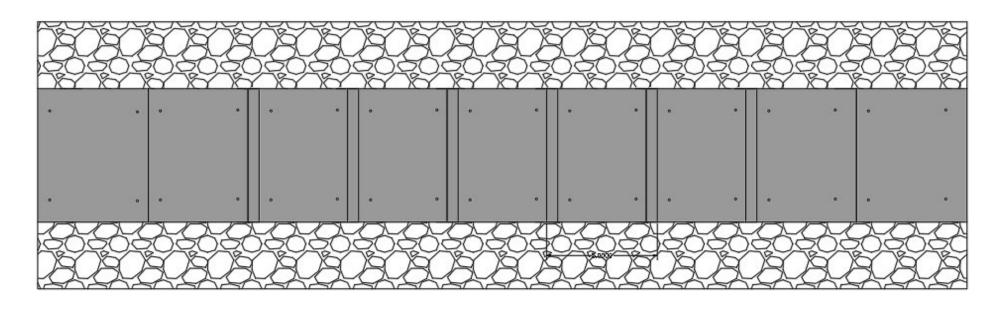


Final Design: Rose Hill Stair-Step Launch

Side View



Top View





Construction Cost Estimate: Rose Hill Access

Rose Hill Access Site								
Description	Units	Amount		Unit Price		Cost		
Site Work								
Excavation	CY	330.5	\$	4.36	\$	1,441.00		
Soil Fill	CY	4746	\$	25.04	\$	118,840.00		
Clearing and Grubbing	ACRE	1.258	\$	5,434.48	\$	6,837.00		
Tree Removal	EACH	20	\$	112.00	\$	2,240.00		
Silt Fence	LF	310	\$	1.78	\$	552.00		
Mulch	ACRE	0.186	\$	543.22	\$	101.00		
6" PCC	SY	198.44	\$	97.41	\$	19,330.00		
Precast Stair Slab	EACH	10	\$	510.00	\$	5,100.00		
8" Riprap	TON	15	\$	82.00	\$	1,209.00		
Class A Road Stone	TON	656.45	\$	45.10	\$	29,606.00		
Restroom Structure	EACH	1	\$	42,000.00	\$	42,000.00		
ADA Sign	EACH	2	\$	147.10	\$	294.00		
Access Ramp Signage	EACH	3	\$	131.79	\$	395.00		
Shelter Structure	EACH	1	\$	45,000.00	\$	45,000.00		
Trash Receptacle	EACH	2	\$	150.00	\$	300.00		
Parking Bollard	EACH	32	\$	60.37	\$	1,932.00		
Fire Pit	EACH	9	\$	214.00	\$	1,926.00		
Native Grass Seeding	ACRE	0.863	\$	986.50	\$	851.00		
Trees	EACH	10	\$	699.82	\$	6,998.00		
Shrubs	EACH	35	\$	85.34	\$	2,987.00		
				Construction Cost	\$	287,939.00		
			Cont	tingency Factor 15%	\$	43,061.00		
			Tot	tal Construction Cost	\$	331,000.00		

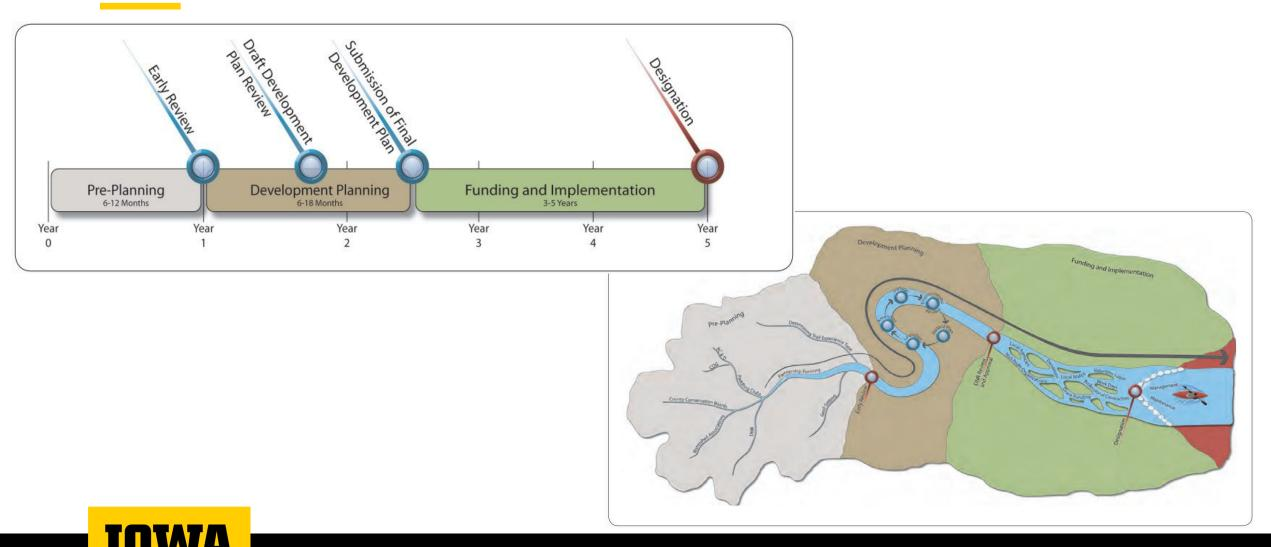


Cost Proposal Summary

Cost Components		
Design Cost		54,000.00
Construction Costs		
Eveland Access	\$	44,000.00
310 St Access	\$	321,000.00
Glendale Access	\$	182,000.00
Rose Hill Access	\$	331,000.00
Total Project Cost		932,000.00



Water Trail Designation



Grants & Funding

















