NORTH END HEALTHY NEIGHBORHOOD

MASON CITY, IOWA

PLAN

11/27/2017

SYLVIA BOCHNER JEREMIAH FETTIG SADYA ISLAM JESI LILE

ABDULLAH MOHAMMED

OLLIE YANG







Cerro Gordo County Department of Public Health



Location Neighborhood Profile Public Participation Key Issues and

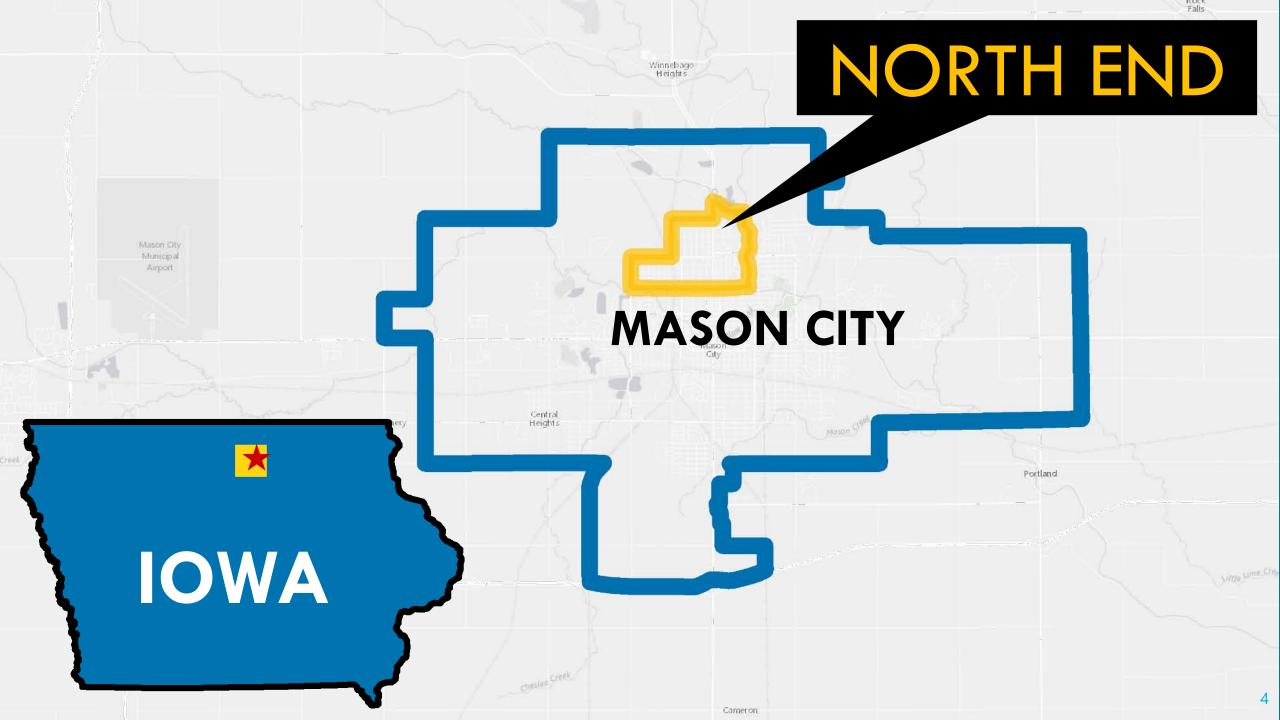
Opportunities

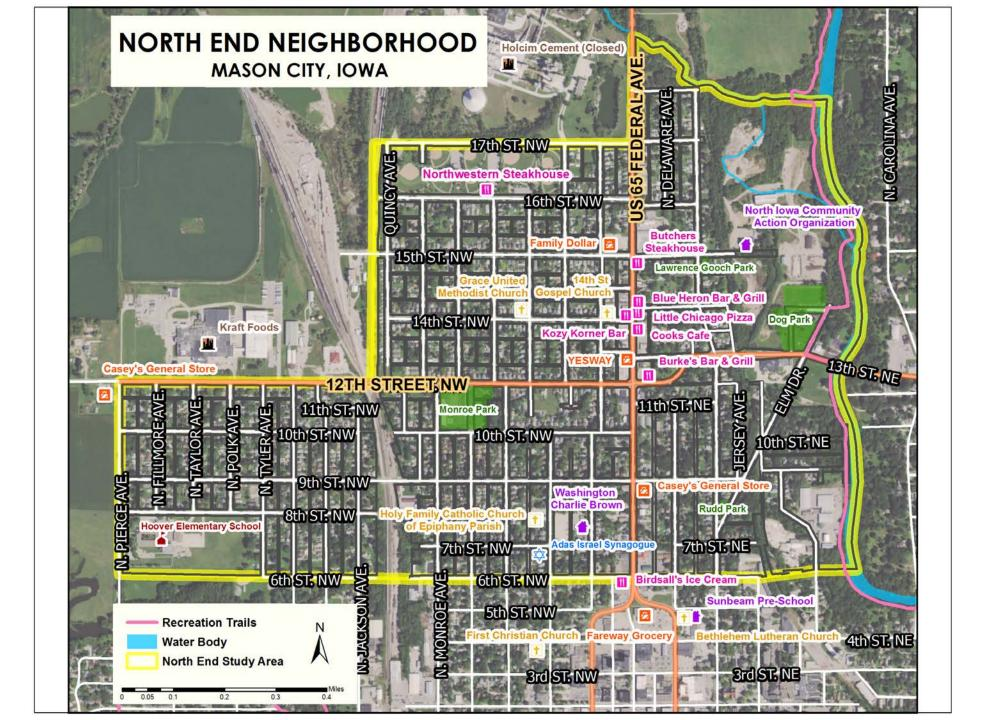
Visions & Goals

Next Steps

UNDERSTANDING ASSESSING PLANNING









History

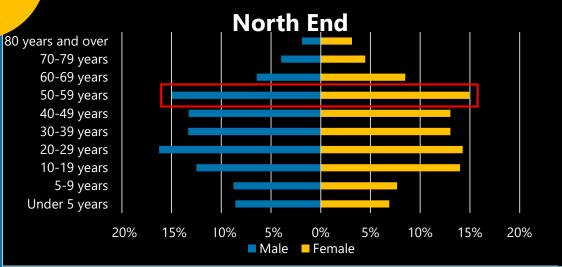
 Decker (later Armour) meat packing plant until 1975.

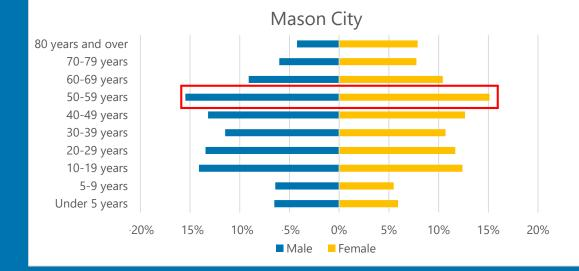
 Holcim and Lehigh cement plants – Holcim closed in 2009 (160 layoffs), Lehigh still in operation.

 North End residents worked and shopped in North End.

RACE & AGE

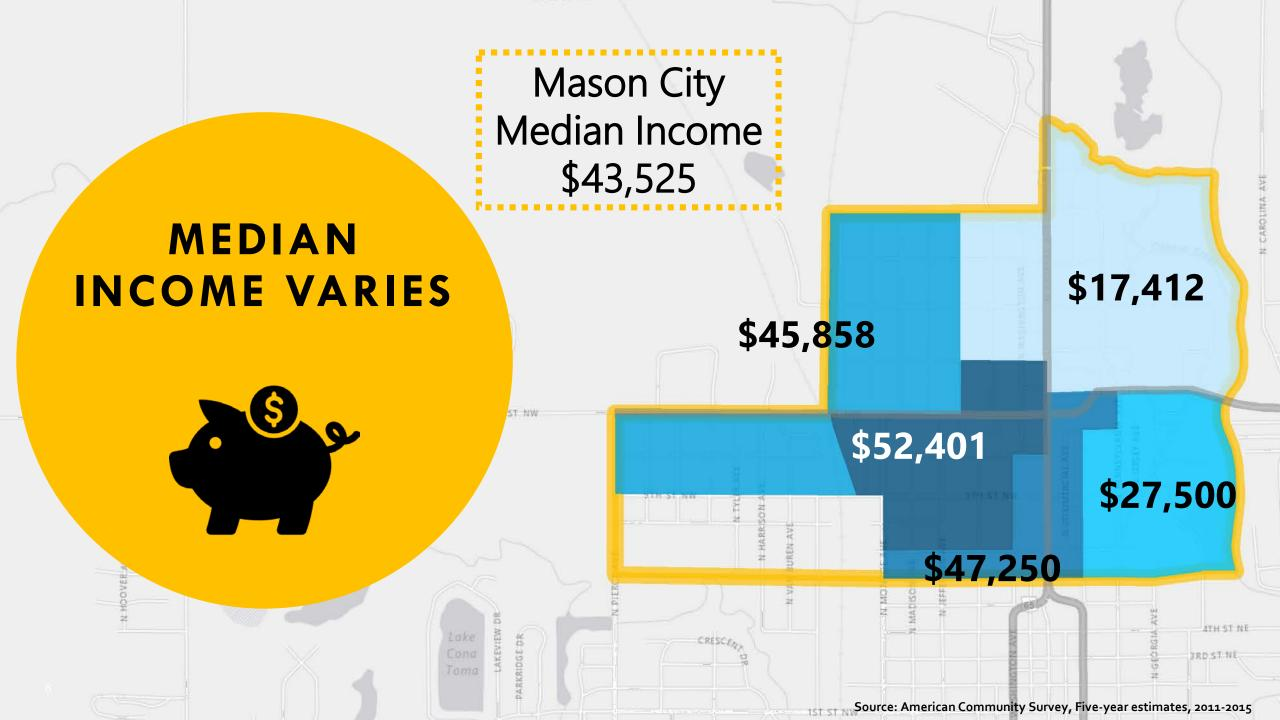


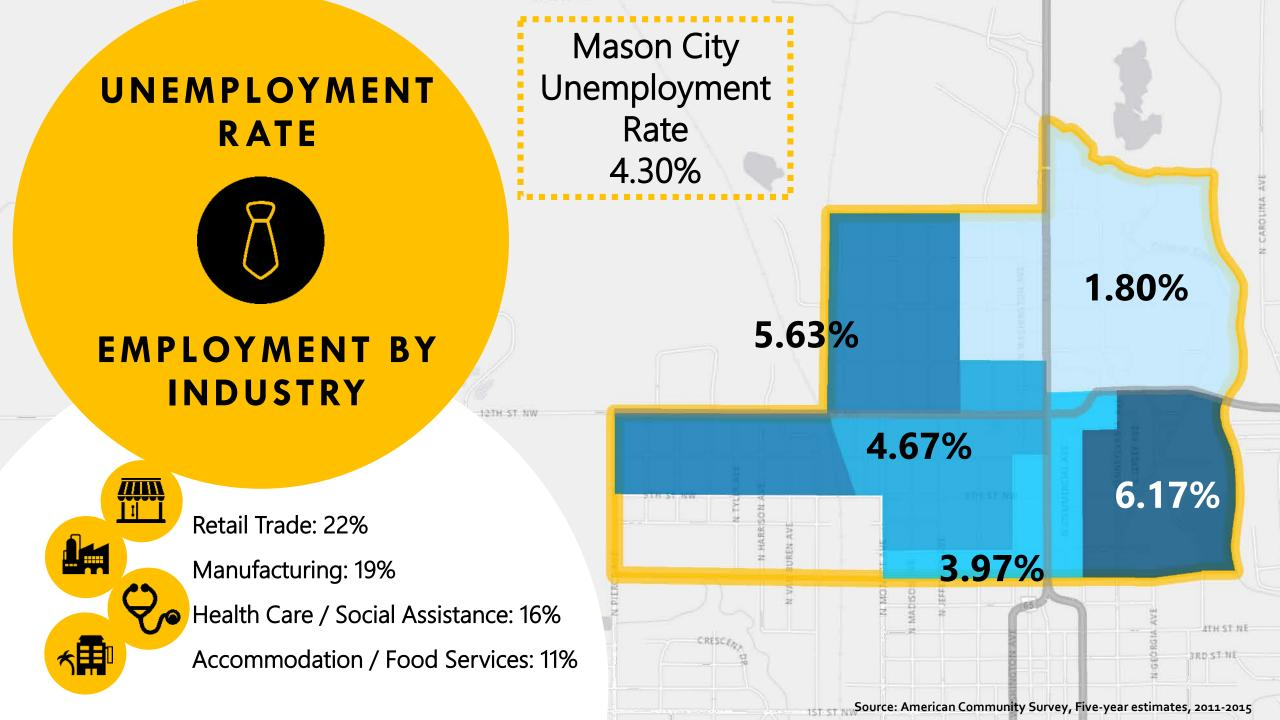




Ø	
	▶.

	North End	Mason City
Total Population	4,384	27,643
White/Caucasian	91.30%	94.10%
Black/African American	0.80%	1.30%
Native American	0.60%	0.30%
Asian	0.70%	1.40%
Two or More Races	4.50%	2.10%
Hispanic/Latino (any race)	6.60%	4.90%





ASSESSING

outre uiowa.edu

AL-FC

Hoover Elementary School

tion Trails

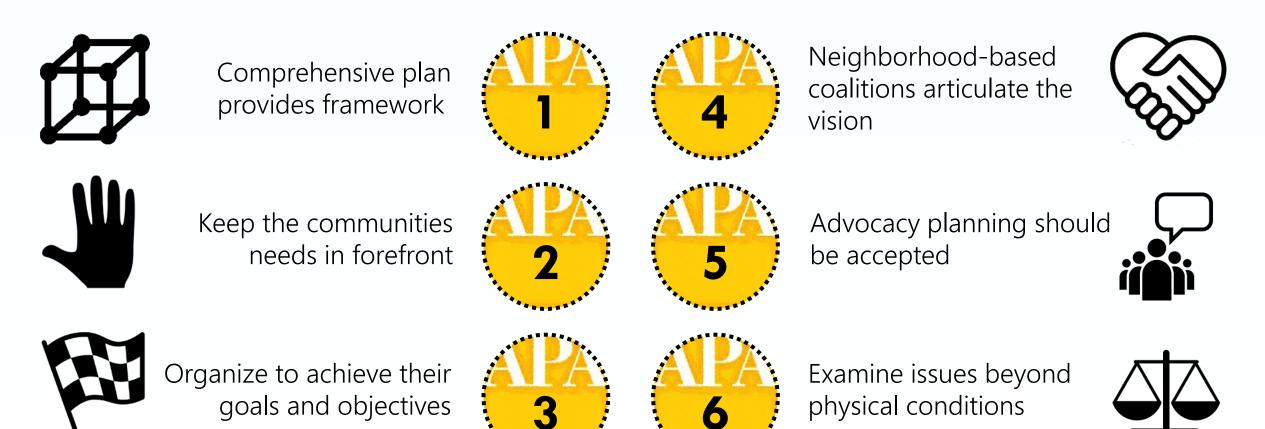
ater Body

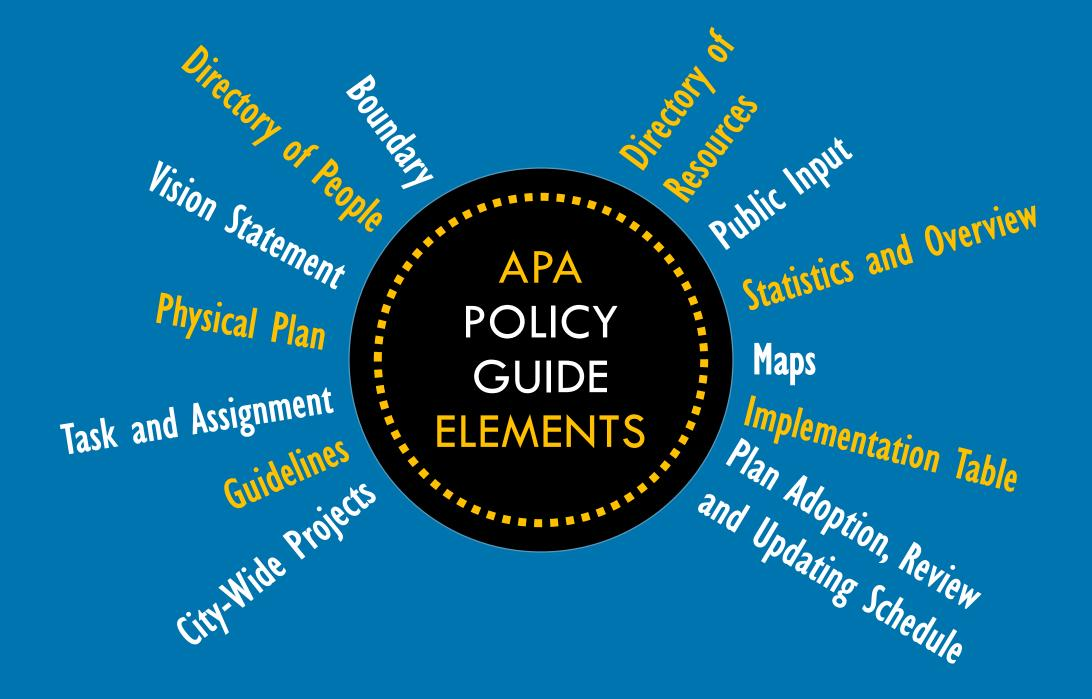
Reci

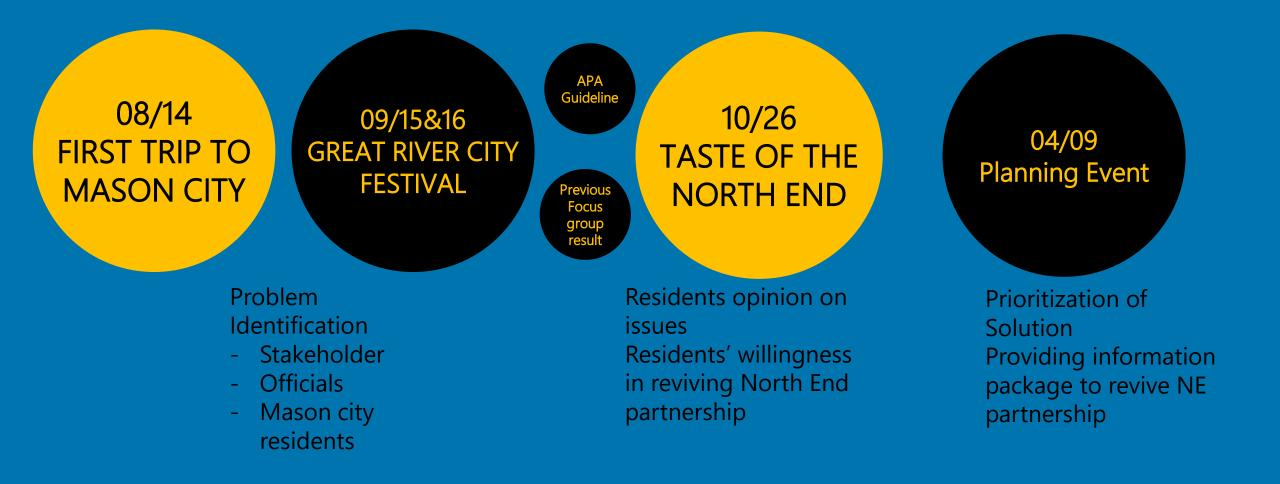


APA

NEIGHBORHOOD PLANNING GENERAL POLICIES









 Project partner meeting to identify key issues in the North End Area

GREAT RIVER CITY FESTIVAL

• Staffed a booth on 9/15 and 9/16. Talked to community members about perceptions of the North End.

Positive

Diverse Blue Collar Workers Historic Buildings Safe Good Schools

Negative

Slum Lords
Bad Properties
Crimes and Drugs
Housing Stock
Less Jobs
Federal Ave
No Accessible Parking



Previous Focus Group

In 2015, focus group with **40** participant

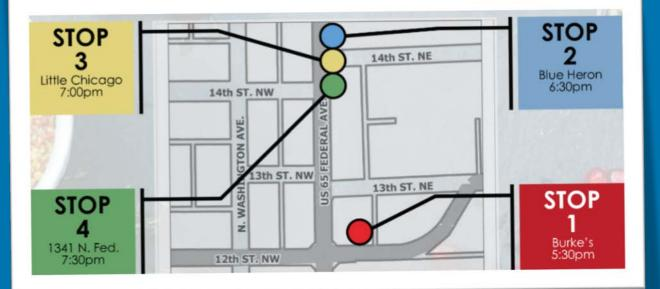
Recommended streetscape improvement for enhancing the aesthetic of the Corridor

So far have paved parking lot and added lighting

16

TASTE OF THE NORTH END







TASTE OF THE NORTH END

Burke's Bar & Grill @5:30pm | Blue Heron Bar & Grill @6:30pm Little Chicago Pizza @7:00pm | 1341 N. Federal Ave. @7:30pm

Are you a North End resident passionate about improving your neighborhood?

Join us for a <u>FREE</u> progressive dinner to discuss issues in your neighborhood and envision ideas for a brighter future. Small plates will be served at each stop, followed by dessert at an available commercial space next to Little Chicago.

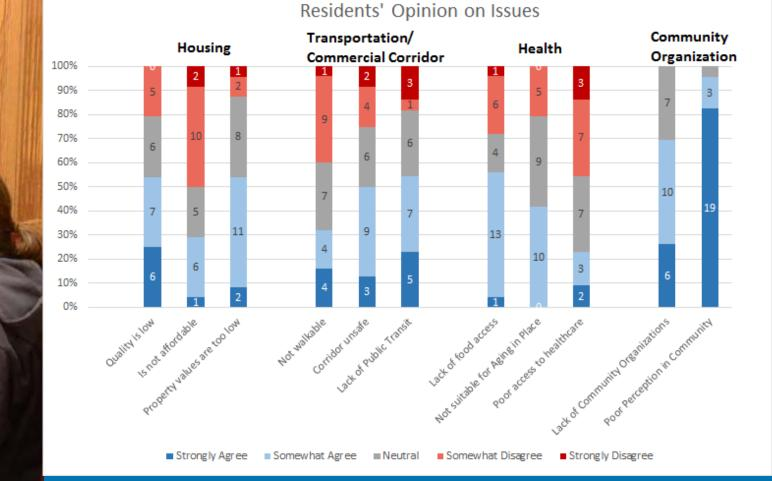
40 <u>FREE</u> tickets available to North End residents. No ticket necessary for kids under 10. Pick up your tickets from Little Chicago Pizza Tu-Th 11AM— 9PM, or Fr-Sa 11AM—10PM before Tuesday, Oct 24.

For questions or concerns, please contact masoncitynorthend@gmail.com





TASTE OF THE NORTH END



18

Final Planning Event

PLANNING



VISION STATEMENT

The North End will be a vibrant and healthy place for residents and visitors alike.

Going back to its roots, the neighborhood will be inclusive and allow for people to live, work, and shop within the neighborhood and be involved in their community.

PLANNING GOALS



affordable housing for all residents. Provide safe and efficient transportation choices that incorporate many modes.

Revitalize commercial corridor to create an environment conducive to economic opportunities Build a strong community that is active in improving their neighborhood.

100

Encourage a healthy lifestyle and provide healthy options.

100



igodol

Offer safe and affordable housing for all residents.

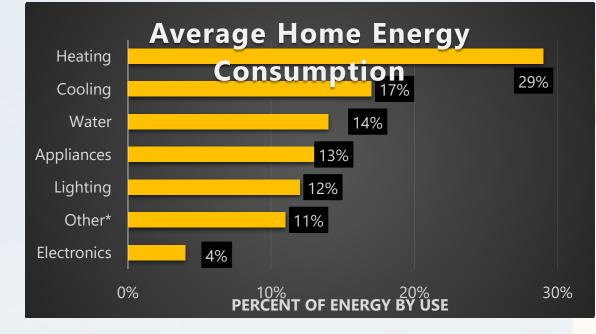
•

•

Problem: Aging Housing and Energy Efficiency

Solutions: Energy Company Rebates Provide Sources/Programs

Rationale



24



Offer safe and affordable housing for all residents.

IMPLEMENTATION

Indicators:

- A List of Housing Units Using Available Programs
- Decreased Utility Costs by >20%





Offer safe and affordable housing for all residents.

Problem: Rental Housing Quality

Solutions:

- Biennial Rental Inspections (every 2-years)
- Proactive Rental Inspections



Rationales:

- Incremental Repairs and Improvements
- Help Improve Housing Quality
- Improve Health and Livability
- Increase Sustainability





Offer safe and affordable housing for all residents.

IMPLEMEMTAION

- Complaints ↓ >20%
- Inspection Report every 2 year

Indicators:

- Complaints ↓ >20%
- Inspection Report every 2 year





1

Provide safe and efficient transportation choices that incorporate many modes.

Problem:
Few Safe
Pedestrian
Crossing
Points

 \bullet

Solutions: Pedestrian Crossing Points w/ Flashing Lights or Refuge Islands



Rationales: Non-Motorist Accidents

• Residents' Concerns





Indicators:

- Sufficient Crossing Facilities
- Non-Motorist Accident ↓>50%
- Cross without Fear





2

igodol

Problem:

- High Crash Rates
- Inadequate Intersection Control

Solutions:

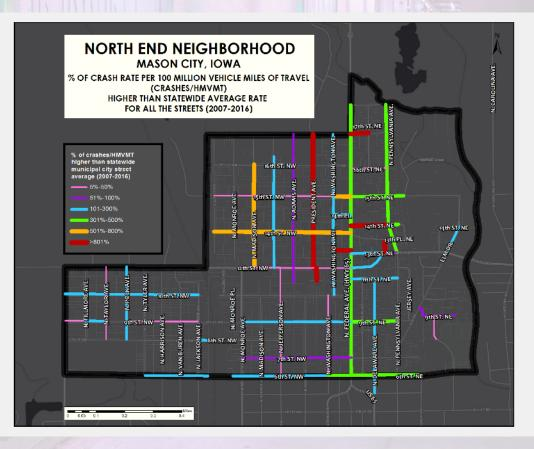
- Traffic Calming
- Appropriate Intersection Control
- Turning Lane

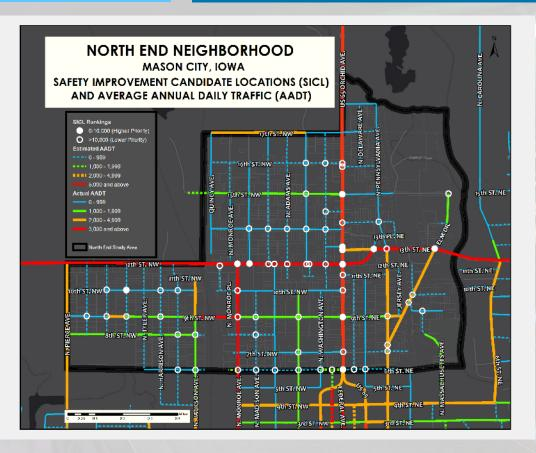
Indicators:

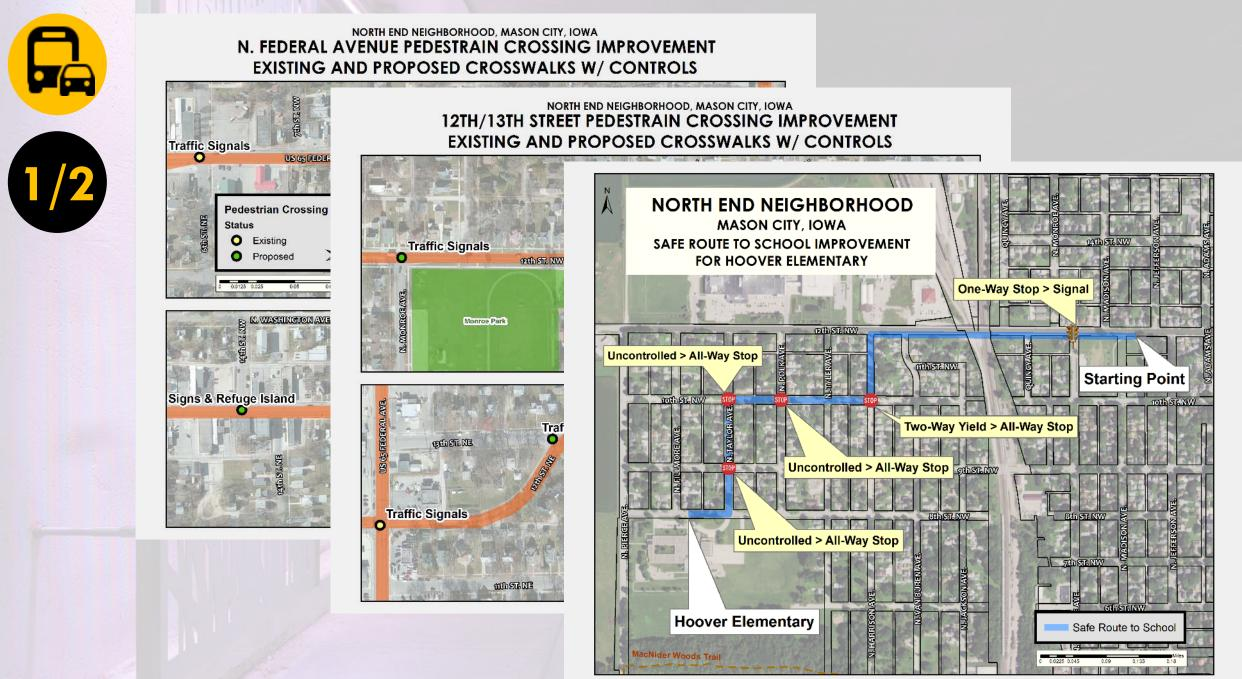
Decreased Crash Rate by 50% in the Next 5 Years

Rationales:

- Broadside and Rear-End: Most Common
- Intersection Control and Speed are Keys
- DOT's Example: N. Fed.











Problem: Limited Bicycle

3

- Infrastructure
- Underused "Routes"

Solutions:

Bike Lane

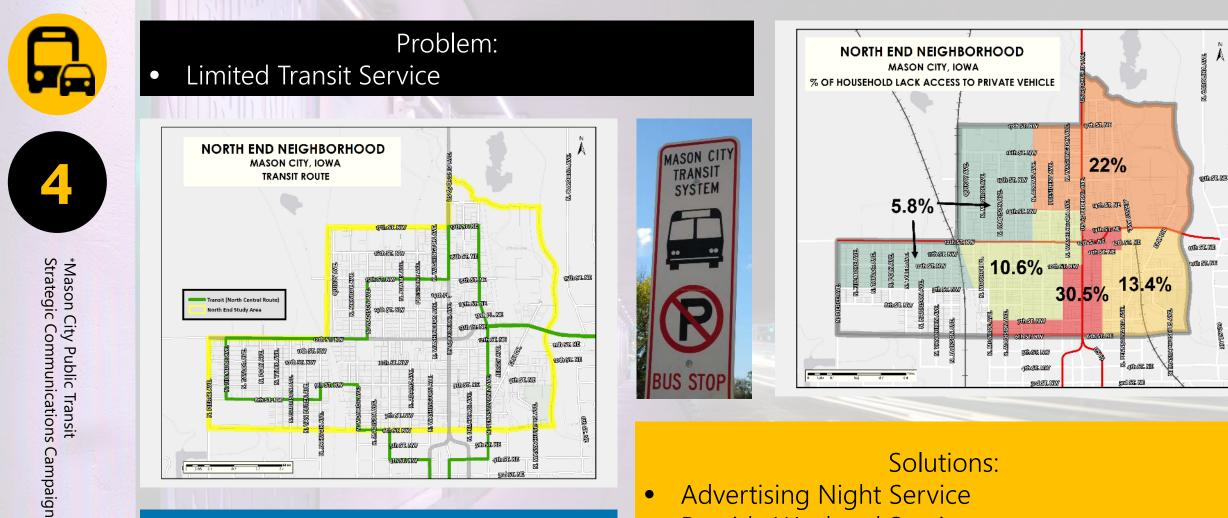
Multi-Use Sidewalk

Rationales:

- Dangerous to Ride on N. Fed.
- No Trail in the Neighborhood
- Support Active Transportation
- Residents' Suggestion

Indicators:

• Mode Share to 2%



Rationales:

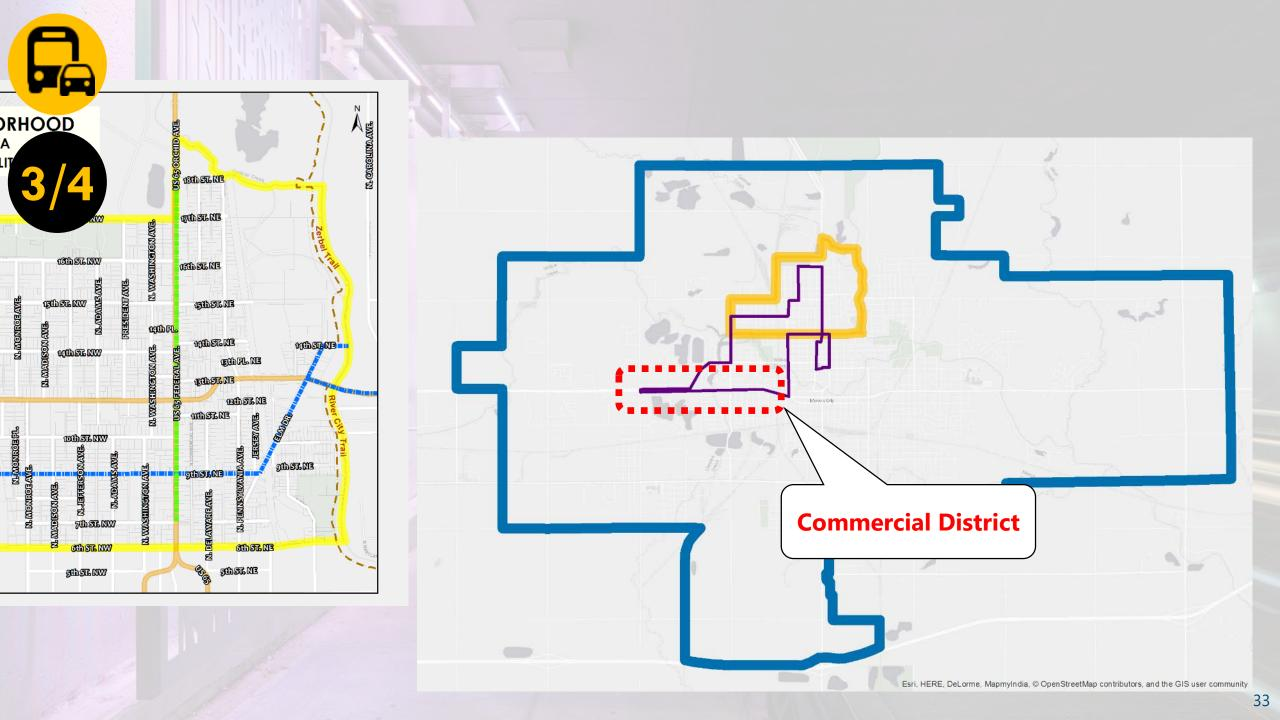
- No Information on Night Service / 41% Respondents: Don't Know*
- Riders: Weekend Service*
- Disadvantage Population Rely on Transit

Indicators:

Extended Service Time

Provide Weekend Service

• Ridership 1 >10%





Revitalize commercial corridor to create an environment conducive to economic opportunities

Problem:

- Vacant Storefronts
- Lack of Business Diversity

Rationale:

- Douglas, GA: Small Façade-Improvement Grants, Development Guide (Resources, Zoning, Policies...).
- Mount Morris, NY: Main Street Program Grants, and downtown development program. It Gave Developers an Inventory Contained Important Information.
- Bend, OR: Business Idea-Sharing Conference

Solutions:

- Advertise Available Funding Sources
 - Corridor Revitalization Loan Program
 - Micro-Enterprise
 - Urban Revitalization Tax Abatement
- Utilization of Outside funding sources
 - Main Street Program
 - Transportation Enhancement Grant
- Development of the entrepreneurial ecosystem
 - Information packages
 - Pub talks
 - Conferences
 - Incubator Space

Implementation:

More

igodol

•

Indicators:

- 50% Reduction of vacant store within 5 years
- 8-10 entrepreneurs in 5 years
- No. of users of business information packages



 \bullet

2

Problem: Impact of aesthetics of commercial corridor on the neighborhood

Rationales:

- Recommendation from 2015 focus group by the City.
- Douglas, Georgia: a streetscape project funded in part by a federal Transportation Enhancements grant. After: vacancy rate 25% → 6%; 12 new businesses.

Solutions: Streetscape and aesthetic improvements, public art.

Implementation: More

Indicators:

- No. of murals
- Increasing number of customers
- Improved streetscape (no. of banners, flower pots, trees, etc.)













Figure: Examples of Murals
Source: http://www.muralsinthemarket.com/murals/





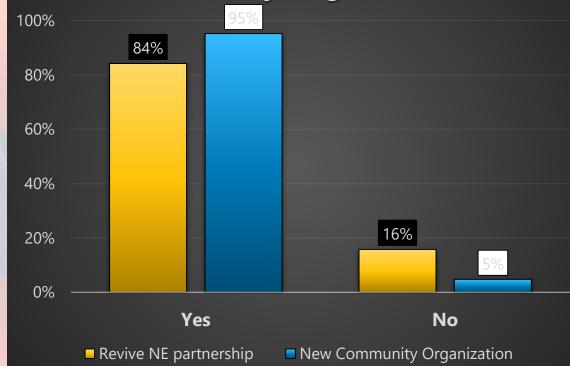
Figure: Possible Location for Murals in N. Federal Ave.

Problem:No Active Community Organization

Solutions:

- Support and facilitate the revival of the North End Partnership
- City and Planning Team Offer Support

Community Organization



Rationales:

- NE Partnership has maintained 501c3 status.
- In the past, the NE Partnership was successful in holding events and completing projects that benefitted the neighborhood.

Indicators:

- Meeting/Event Frequency:
 >6 per Year
- Number of members >100
- Goals and achievements



2

Problem: Low Community Engagement

Solutions:Regular Community Events

Rationales:

- 59% of TNE Participants Reported Minimal Engagement.
- Social Connection is Key to Mental and Physical Health

Indicators:

- 4 Events per Year
- >50 Participants





 \bullet

Problem: Lack of Food Option

Solutions:

- City-Owned Vacant Lots: Community Garden
- North Iowa Fresh hub

Rationales:

Indicators:

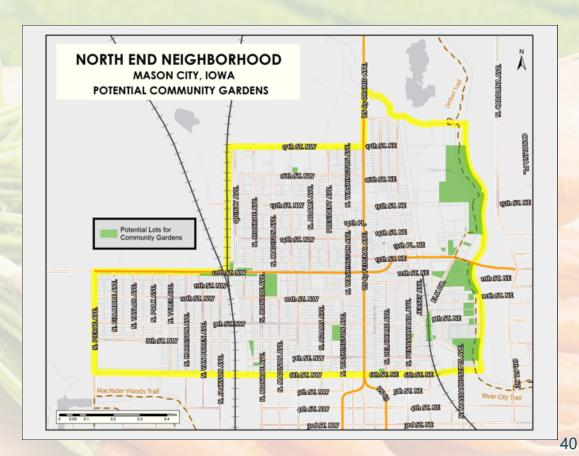
- Quasi Food Desert
- No Local Grocery

lacksquare

• Closest Grocery (1 mile away) Closes on Sunday

Fresh Products and a Community Garden

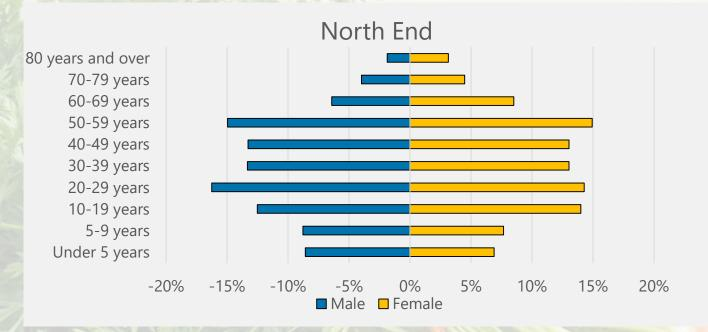
NORTH END NEIGHBORHOOD MASON CITY, IOWA % OF HOUSEHOLD WITHOUT VEHICLE ACCESS AND DISTANCE FROM THE NEAREST GROCERY STORE NA DEPANYARE AME NUISTILVA THE ST. NW N-MADISONAW IN. MONROE AVE **GEDSEINE** QUINCY AVE. Fareway (Grocery Store) 14th ST. NW BUPLN rdh ST N 5.8% THE STATE where NE TOTATION OTH ST. NE 8th ST.N 3.4% STATE NE STATE NW (CASE NE MISLAW and STA ME





Problem: Aging in Place

- Solutions: • Young People to Join a Volunteering Program with NIACC
- Encourage to Region 2 Transit
- Meal Delivery Program





Indicators:

 Older Residents Still Enjoying Staying in Their Places

Rationales:

- 16% of the Residents: 15-19 years
- 30% of the Resident: >70 years
- May not be Able to Move Around Freely
- Increase Communication and Cohesion between Community Members



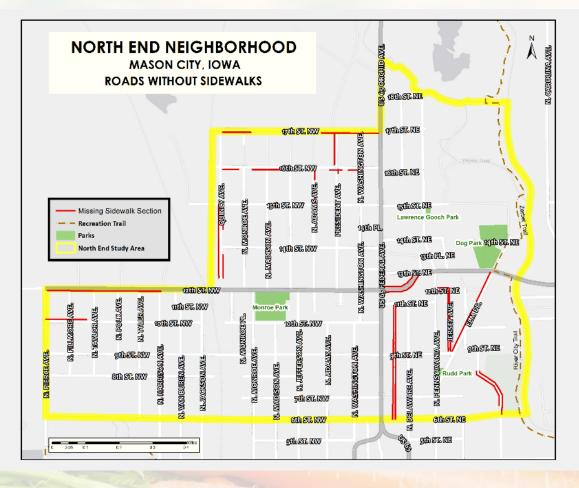
Problem: Dilapidated or Missing Sidewalks

 Lack of Street Lights

Solutions:

- Repair Dilapidated Sidewalks.
- Pave Missing Sidewalks
- Improve Lighting





Rationales:

- No Street Lights in Mid-Blocks & Parks
- Reduce Injuries
- Encourage Walking
- Community Image

Indicators:

- Well-Maintained Sidewalks
- One Street Light per 200 Feet

42



Problem: Lead Contamination

Solutions:

- Cerro Gordo County Lead Paint Hazard Program
- **Promote Education**

Rationales:

- EPA: Built <1940: Likelihood: 87%
- Lead Banned after 1978
- 73% of the Housing Built <1940
- 2% of the Housing Built >1978
- 15 Homes Inspected; 7 Homes Treated

North End Neighborhood Potential Lead Hazard Housing

as Built	Before 1940									73%
Home Was	Between 1940-1959				22%					
Year H	Between 1960-1977		3%							
		0%	10%	20%	30%	40%	50%	60%	70%	80%

Older Homes are More Likely to Contain Lead-Based Paint Built Before 1940 Was Between Home 1940-1959 Between ear

1960-1977

50% **60% 70%**

43

Indicators:

- More Remediation Projects Completed
- Decreased Blood Lead Level



•

Problem: Preventive Care Accessibility

Solutions: Public Health Building to Provide Service

Rationales:

- Low-Income Neighborhood
- Studies show lowincome residents lack access to preventative care.



Indicators:100% of NE Residents Has Access to It.



Problem: Poor Perceptions of Neighborhood



Solutions:

- Support "This Is the North End" Marketing Campaign
- Couples, Post Cards, Public Art, Wayfinding, Aesthetic Improvements



Rationales:

• Anecdotal Evidence: neither Public Events nor Crime Data Support these Perceptions

Indicators:

- Media Coverage
- Follow-Up Survey



45

Result of the Dot Exercise

Solutions	Rank

Summary

	Issues	Solution
Housing		
Transportation		
Economic Development		
Community Engagement		
Health		

